

# **Getting started**

Now that you're an AllStar, you get an exclusive bonus for inviting friends and family to join GoHenry with your unique link.

This bonus is directly paid out to your chosen payment method, and not as a top-up in your account.

Your custom link creation and bonus payments are managed through a 3rd party platform we use called **Impact Radius**. They help manage the program, track all the results and get you paid. Impact is a leader in this space and will ensure that all results are accurately reporting and ensure that your personal data is kept secure.

After receiving the invite from us to join Impact, you'll just need to create your account and get your custom link.



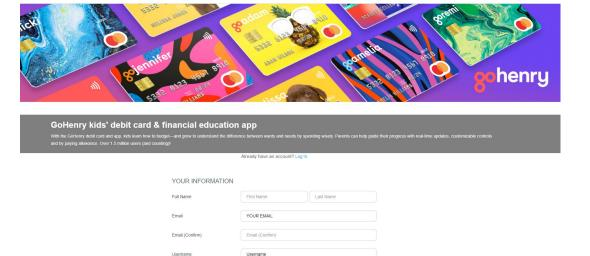
All Stars get \$10 for every new member who signs up to GoHenry from your link.

**Superstars** get \$20 for every new member who signs up to GoHenry from your link.

**Champions** get \$30 for every new member who signs up to GoHenry from your link.







# Step 1: Create your account on Impact.

<u>Click on this link</u> and fill out your information to set up an account on the Impact platform's secured portal.

Make sure the information you provide is accurate, to ensure you get payment for sharing your link.





#### COMPANY INFORMATION Stuart Account Display Name https:// www.yourdomain.com Company Website United States Country Please select your country of operation. Street Address 1 186 Armour Blvd Street Address 2 Street Address 2 Alabama 14215 City, State, Zip Buffalo Phone Number 6472804811 Currency USD US Dollar Timezone (GMT -11:00) Midway Island, Samoa PROMOTIONAL INFORMATION Content Partner Type Property Type Websites

### **Step 1: Continued**

You will notice that some of the fields may not be applicable and can be left blank. Some tips

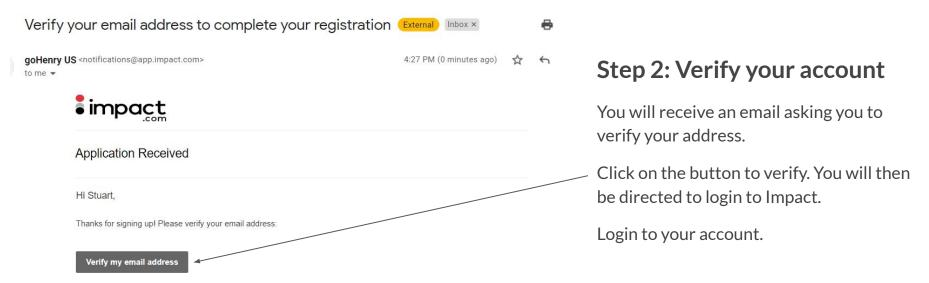
Company Website - You can ignore here

Partner Type - there are a lot of options that won't impact our dealings, but we suggest picking 'content'

You will need to provide at least one property type. Members often choose 'Social Networks' and put the Link/URL of the social profile used the most. (ex: instagram.com/gohenry/)

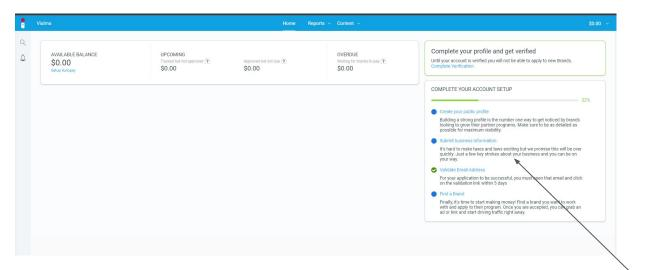












# Step 3: Add payment details

Now that your account is set up, you will need to add your payment details, so that we know where to pay you!

Click on the 2nd option, "Update Business Information" to add your details





## **Step 4: Start sharing and earning!**

Once signed up, you'll receive one last email from the GoHenry community team with your custom link!

You'll be able to manage and track all your efforts through your account on Impact.

If you have any questions, or need any help setting up, please don't hesitate to reach out to us at : <a href="mailto:community@gohenry.com">community@gohenry.com</a>



## Enjoy!

